NASSAU GROWTH ANNUITY®



Rates For New Contracts: Effective August 1, 2023

10-YEAR SURRENDER CHARGE PERIOD - NO INCOME BENEFIT

GROUP A* FOR USE IN: AL, AZ, AR, CO, DC, IL, IA, KS, MD, MI, MS, NE, NV, NH, NM, NC, ND, OK, SD, TN, VT, WV, WY				
Indexed Account	Cap ¹	Participation ¹	Annual Strategy Fee ²	
1-Year Nasdaq-100® - Participation		33%		
1-Year Nasdaq-100 - Enhanced Participation Rate with Strategy Fee		42%	1.00%	
2-Year Nasdaq-100 - Participation		47%		
2-Year Nasdaq-100 - Enhanced Participation Rate with Strategy Fee		59%	1.00%	
1-Year S&P 500® - Cap Rate	11.25%			
1-Year S&P 500 - Participation		53%		
1-Year S&P 500 - Enhanced Participation Rate with Strategy Fee		65%	1.00%	
2-Year S&P 500 - Participation		70%		
2-Year S&P 500 - Enhanced Participation Rate with Strategy Fee		85%	1.00%	
1-Year Sunrise Smart Passage SG - Participation ³		95%		
1-Year Sunrise Smart Passage SG - Enhanced Participation Rate with Strategy ³		118%	1.00%	
2-Year Sunrise Smart Passage SG - Participation ³		165%		
2-Year Sunrise Smart Passage SG - Enhanced Participation Rate with Strategy Fee^3		205%	1.00%	
Fixed Account		4.40%		
Guaranteed Minimum Fixed Account Interest Rate		2.55%		
*If the oldest contract owner is age 81 or older at issue, the contract will be issued with the Group B Stat	es surrer	nder charge sched	ule and crediting rate.	

10-YEAR SURRENDER CHARGE PERIOD (9 YEARS IN CA) - NO INCOME BENEFIT

GROUP B AND C FOR USE IN: AK, CA, CT, DE, FL, GA, HI, ID, IN, KY, LA, MA, M UT, VA, WA, WI	IN, MO,	MT, NJ, OH, C	DR, PA, RI, SC, TX,	
Indexed Account	Cap ¹	Participation ¹	Annual Strategy Fee ²	
1-Year Nasdaq-100® - Participation		32%		
1-Year Nasdaq-100 - Enhanced Participation Rate with Strategy Fee		41%	1.00%	
2-Year Nasdaq-100 - Participation		46%		
2-Year Nasdaq-100 - Enhanced Participation Rate with Strategy Fee		58%	1.00%	
1-Year S&P 500® - Cap Rate	10.75%			
1-Year S&P 500 - Participation		53%		
1-Year S&P 500 - Enhanced Participation Rate with Strategy Fee		64%	1.00%	
2-Year S&P 500 - Participation		70%		
2-Year S&P 500 - Enhanced Participation Rate with Strategy Fee		85%	1.00%	
1-Year Sunrise Smart Passage SG - Participation ³		95%		
1-Year Sunrise Smart Passage SG - Enhanced Participation Rate with Strategy ³		116%	1.00%	
2-Year Sunrise Smart Passage SG - Participation ³		160%		
2-Year Sunrise Smart Passage SG - Enhanced Participation Rate with Strategy Fee ³		200%	1.00%	
Fixed Account		4.30%		
Guaranteed Minimum Fixed Account Interest Rate		2.5	55%	

NASSAU GROWTH ANNUITY®



Rates For New Contracts: Effective August 1, 2023

7-YEAR SURRENDER CHARGE PERIOD

FOR USE IN: AL, AK, AZ, AR, CA, CO, CT, DE, DC, FL, GA, HI, ID, IL, IN, IA, KS, KY, LA, MA, MD, MI, MN, MS, MO, MT, NE, NV, NH, NJ, NM, NC, ND, OH, OK, OR, PA, RI, SC, SD, TN, TX, UT, VT, VA, WA, WV, WI, WY

111, 13, 110, 110, 110, 111, 11, 11, 11, 11, 11	, , ,			
Indexed Account	Cap ¹	Participation ¹	Annual Strategy Fee ²	
1-Year Nasdaq-100® - Participation		30%		
1-Year Nasdaq-100 - Enhanced Participation Rate with Strategy Fee		39%	1.00%	
2-Year Nasdaq-100 - Participation		40%		
2-Year Nasdaq-100 - Enhanced Participation Rate with Strategy Fee		52%	1.00%	
1-Year S&P 500® - Cap Rate	10.25%			
1-Year S&P 500 - Participation		48%		
1-Year S&P 500 - Enhanced Participation Rate with Strategy Fee		60%	1.00%	
2-Year S&P 500 - Participation		63%		
2-Year S&P 500 - Enhanced Participation Rate with Strategy Fee		78%	1.00%	
1-Year Sunrise Smart Passage SG - Participation ³		82%		
1-Year Sunrise Smart Passage SG - Enhanced Participation Rate with Strategy ³		105%	1.00%	
2-Year Sunrise Smart Passage SG - Participation ³		145%		
2-Year Sunrise Smart Passage SG - Enhanced Participation Rate with Strategy Fee ³		185%	1.00%	
Fixed Account		3.95%		
Guaranteed Minimum Fixed Account Interest Rate		2.5	55%	

10-YEAR SURRENDER CHARGE PERIOD - WITH INCOME BENEFIT

GROUP A* FOR USE IN: AL, AZ, AR, CO, DC, IL, IA, KS, MD, MI, MS, NE, NV, NH, NM, NC, ND, OK, SD, TN, VT, WV, WY					
Indexed Account	Cap ¹	Participation ¹	Annual Strategy Fee ²		
1-Year Nasdaq-100® - Participation		33%			
1-Year Nasdaq-100 - Enhanced Participation Rate with Strategy Fee		42%	1.00%		
2-Year Nasdaq-100 - Participation		47%			
2-Year Nasdaq-100 - Enhanced Participation Rate with Strategy Fee		59%	1.00%		
1-Year S&P 500® - Cap Rate	11.25%				
1-Year S&P 500 - Participation		53%			
1-Year S&P 500 - Enhanced Participation Rate with Strategy Fee		65%	1.00%		
2-Year S&P 500 - Participation		70%			
2-Year S&P 500 - Enhanced Participation Rate with Strategy Fee		85%	1.00%		
1-Year Sunrise Smart Passage SG - Participation ³		95%			
1-Year Sunrise Smart Passage SG - Enhanced Participation Rate with Strategy ³		118%	1.00%		
2-Year Sunrise Smart Passage SG - Participation ³		165%			
2-Year Sunrise Smart Passage SG - Enhanced Participation Rate with Strategy Fee ³		205%	1.00%		
Fixed Account		4.40%			
Guaranteed Minimum Fixed Account Interest Rate		2.55%			
*If the oldest contract owner is age 81 or older at issue, the contract will be issued with the Group B Stat	es surrer	nder charge sched	ule and crediting rate.		

NASSAU GROWTH ANNUITY®



Rates For New Contracts: Effective August 1, 2023

10-YEAR SURRENDER CHARGE PERIOD (9 YEARS IN CA) - WITH INCOME BENEFIT

GROUP B AND C FOR USE IN: AK, CA, CT, DE, FL, GA, HI, ID, IN, KY, LA, MA, MN, MO, MT, NJ, OH, OR, PA, RI, SC, TX, UT, VA, WA, WI

1-Year Nasdaq-100 - Enhanced Participation Rate with Strategy Fee 41% 1.00% 2-Year Nasdaq-100 - Participation 46% 2-Year Nasdaq-100 - Enhanced Participation Rate with Strategy Fee 58% 1.00% 1-Year S&P 500 - Cap Rate 10.75% 1-Year S&P 500 - Participation 53% 1.Year S&P 500 - Participation Rate with Strategy Fee 64% 1.00% 2-Year S&P 500 - Participation 70% 2-Year S&P 500 - Enhanced Participation Rate with Strategy Fee 85% 1.00% 1-Year S&P 500 - Enhanced Participation Rate with Strategy Fee 85% 1.00% 1-Year Sunrise Smart Passage SG - Participation 75% 1.60% 1-Year Sunrise Smart Passage SG - Enhanced Participation Rate with Strategy 75% 1.00% 2-Year Sunrise Smart Passage SG - Participation 81% 1.00% 2-Year Sunrise Smart Passage SG - Participation 81% 1.00% 2-Year Sunrise Smart Passage SG - Enhanced Participation Rate with Strategy 75% 1.00% 2-Year Sunrise Smart Passage SG - Enhanced Participation Rate with Strategy 75% 1.00% 1-Year Sunrise Smart Passage SG - Enhanced Participation Rate with Strategy 75% 1.00% 2-Year Sunrise Smart Passage SG - Enhanced Participation Rate with Strategy 75% 1.00% 1.00%	01, 42, 442, 441				
1-Year Nasdaq-100 - Enhanced Participation Rate with Strategy Fee 41% 1.00% 2-Year Nasdaq-100 - Participation 46% 2-Year Nasdaq-100 - Enhanced Participation Rate with Strategy Fee 58% 1.00% 1-Year S&P 500 - Cap Rate 10.75% 1-Year S&P 500 - Participation 53% 1.Year S&P 500 - Participation Rate with Strategy Fee 64% 1.00% 2-Year S&P 500 - Participation 70% 2-Year S&P 500 - Enhanced Participation Rate with Strategy Fee 85% 1.00% 1-Year S&P 500 - Enhanced Participation Rate with Strategy Fee 85% 1.00% 1-Year Sunrise Smart Passage SG - Participation 75% 1.60% 1-Year Sunrise Smart Passage SG - Enhanced Participation Rate with Strategy 75% 1.00% 2-Year Sunrise Smart Passage SG - Participation 81% 1.00% 2-Year Sunrise Smart Passage SG - Participation 81% 1.00% 2-Year Sunrise Smart Passage SG - Enhanced Participation Rate with Strategy 75% 1.00% 2-Year Sunrise Smart Passage SG - Enhanced Participation Rate with Strategy 75% 1.00% 1-Year Sunrise Smart Passage SG - Enhanced Participation Rate with Strategy 75% 1.00% 2-Year Sunrise Smart Passage SG - Enhanced Participation Rate with Strategy 75% 1.00% 1.00%	Indexed Account	Cap ¹	Participation ¹	Annual Strategy Fee ²	
2-Year Nasdaq-100 - Participation 2-Year Nasdaq-100 - Enhanced Participation Rate with Strategy Fee 58% 1.00% 1-Year S&P 500® - Cap Rate 10.75% 1-Year S&P 500 - Participation 1-Year S&P 500 - Enhanced Participation Rate with Strategy Fee 64% 1.00% 2-Year S&P 500 - Participation 70% 2-Year S&P 500 - Enhanced Participation Rate with Strategy Fee 85% 1.00% 1-Year Swnrise Smart Passage SG - Participation³ 1-Year Sunrise Smart Passage SG - Enhanced Participation Rate with Strategy³ 1-Year Sunrise Smart Passage SG - Participation³ 2-Year Sunrise Smart Passage SG - Participation³ 2-Year Sunrise Smart Passage SG - Participation Rate with Strategy³ 160% 2-Year Sunrise Smart Passage SG - Enhanced Participation Rate with Strategy Fee³ 58% 1.00% 1.00% 1.00% 4.30%	1-Year Nasdaq-100® - Participation		32%		
2-Year Nasdaq-100 - Enhanced Participation Rate with Strategy Fee 10.75% 1-Year S&P 500® - Cap Rate 10.75% 1-Year S&P 500 - Participation 53% 1-Year S&P 500 - Enhanced Participation Rate with Strategy Fee 64% 1.00% 2-Year S&P 500 - Participation Rate with Strategy Fee 85% 1.00% 1-Year S&P 500 - Enhanced Participation Rate with Strategy Fee 85% 1.00% 1-Year Sunrise Smart Passage SG - Participation³ 95% 1-Year Sunrise Smart Passage SG - Enhanced Participation Rate with Strategy³ 116% 1.00%	1-Year Nasdaq-100 - Enhanced Participation Rate with Strategy Fee		41%	1.00%	
1-Year S&P 500® - Cap Rate 1-Year S&P 500 - Participation 1-Year S&P 500 - Enhanced Participation Rate with Strategy Fee 64% 1.00% 2-Year S&P 500 - Participation 70% 2-Year S&P 500 - Enhanced Participation Rate with Strategy Fee 85% 1.00% 1-Year Sunrise Smart Passage SG - Participation³ 1-Year Sunrise Smart Passage SG - Enhanced Participation Rate with Strategy³ 1-Year Sunrise Smart Passage SG - Participation³ 2-Year Sunrise Smart Passage SG - Participation³ 2-Year Sunrise Smart Passage SG - Enhanced Participation Rate with Strategy³ 160% 1.00% 1.00% 1.00%	2-Year Nasdaq-100 - Participation		46%		
1-Year S&P 500 - Participation 53% 1-Year S&P 500 - Enhanced Participation Rate with Strategy Fee 64% 1.00% 2-Year S&P 500 - Participation 70% 2-Year S&P 500 - Enhanced Participation Rate with Strategy Fee 85% 1.00% 1-Year Sunrise Smart Passage SG - Participation Rate with Strategy Fee 95% 1-Year Sunrise Smart Passage SG - Enhanced Participation Rate with Strategy 75% 2-Year Sunrise Smart Passage SG - Participation 840 1160% 2-Year Sunrise Smart Passage SG - Enhanced Participation Rate with Strategy 75% 2-Year Sunrise Smart Passage SG - Enhanced Participation Rate with Strategy 75% 1-Year Sunrise Smart Passage SG - Enhanced Participation Rate with Strategy 75% 1-Year Sunrise Smart Passage SG - Enhanced Participation Rate with Strategy 75% 1-Year Sunrise Smart Passage SG - Enhanced Participation Rate with Strategy 75% 1-Year Sunrise Smart Passage SG - Enhanced Participation Rate with Strategy 75% 1-Year Sunrise Smart Passage SG - Enhanced Participation Rate with Strategy 75% 1-Year Sunrise Smart Passage SG - Enhanced Participation Rate with Strategy 75% 1-Year Sunrise Smart Passage SG - Enhanced Participation Rate with Strategy 75% 1-Year Sunrise Smart Passage SG - Enhanced Participation Rate with Strategy 75% 1-Year Sunrise Smart Passage SG - Enhanced Participation Rate with Strategy 75% 1-Year Sunrise Smart Passage SG - Enhanced Participation Rate with Strategy 75% 1-Year Sunrise Smart Passage SG - Enhanced Participation Rate with Strategy 75% 1-Year Sunrise Smart Passage SG - Enhanced Participation Rate with Strategy 75% 1-Year Sunrise Smart Passage SG - Enhanced Participation Rate with Strategy 75% 1-Year Sunrise Smart Passage SG - Enhanced Participation Rate with Strategy 75% 1-Year Sunrise Smart Passage SG - Enhanced Participation Rate with Strategy 75% 1-Year Sunrise Smart Passage SG - Enhanced Participation Rate with Strategy 75% 1-Year Sunrise Smart Passage SG - Enhanced Participation Rate with Strategy 75% 1-Year Sunrise Smart Passage SG - Enhanced Participation Rate with Stra	2-Year Nasdaq-100 - Enhanced Participation Rate with Strategy Fee		58%	1.00%	
1-Year S&P 500 - Enhanced Participation Rate with Strategy Fee 64% 1.00% 2-Year S&P 500 - Participation 70% 2-Year S&P 500 - Enhanced Participation Rate with Strategy Fee 85% 1.00% 1-Year Sunrise Smart Passage SG - Participation³ 95% 1-Year Sunrise Smart Passage SG - Enhanced Participation Rate with Strategy³ 116% 1.00% 2-Year Sunrise Smart Passage SG - Participation³ 160% 2-Year Sunrise Smart Passage SG - Enhanced Participation Rate with Strategy Fee³ 200% 1.00% Fixed Account 4.30%	1-Year S&P 500® - Cap Rate	10.75%			
2-Year S&P 500 - Participation 70% 2-Year S&P 500 - Enhanced Participation Rate with Strategy Fee 85% 1.00% 1-Year Sunrise Smart Passage SG - Participation ³ 95% 1-Year Sunrise Smart Passage SG - Enhanced Participation Rate with Strategy ³ 116% 1.00% 2-Year Sunrise Smart Passage SG - Participation ³ 160% 2-Year Sunrise Smart Passage SG - Enhanced Participation Rate with Strategy Fee ³ 200% 1.00% Fixed Account 4.30%	1-Year S&P 500 - Participation		53%		
2-Year S&P 500 - Enhanced Participation Rate with Strategy Fee 85% 1.00% 1-Year Sunrise Smart Passage SG - Participation ³ 95% 1-Year Sunrise Smart Passage SG - Enhanced Participation Rate with Strategy ³ 116% 1.00% 2-Year Sunrise Smart Passage SG - Participation ³ 160% 2-Year Sunrise Smart Passage SG - Enhanced Participation Rate with Strategy Fee ³ 200% 1.00% Fixed Account 4.30%	1-Year S&P 500 - Enhanced Participation Rate with Strategy Fee		64%	1.00%	
1-Year Sunrise Smart Passage SG - Participation ³ 1-Year Sunrise Smart Passage SG - Enhanced Participation Rate with Strategy ³ 1-Year Sunrise Smart Passage SG - Participation ³ 1-Year Sunrise Smart Passage SG - Participation ³ 1-Year Sunrise Smart Passage SG - Participation Rate with Strategy Fee ³ 2-Year Sunrise Smart Passage SG - Enhanced Participation Rate with Strategy Fee ³ 4.30%	2-Year S&P 500 - Participation		70%		
1-Year Sunrise Smart Passage SG - Enhanced Participation Rate with Strategy ³ 116% 1.00% 2-Year Sunrise Smart Passage SG - Participation ³ 160% 2-Year Sunrise Smart Passage SG - Enhanced Participation Rate with Strategy Fee ³ 200% 1.00% 4.30%	2-Year S&P 500 - Enhanced Participation Rate with Strategy Fee		85%	1.00%	
2-Year Sunrise Smart Passage SG - Participation ³ 160% 2-Year Sunrise Smart Passage SG - Enhanced Participation Rate with Strategy Fee ³ 200% 1.00% 4.30%	1-Year Sunrise Smart Passage SG - Participation ³		95%		
2-Year Sunrise Smart Passage SG - Enhanced Participation Rate with Strategy Fee ³ 200% 1.00% 4.30%	1-Year Sunrise Smart Passage SG - Enhanced Participation Rate with Strategy ³		116%	1.00%	
Fixed Account 4.30%	2-Year Sunrise Smart Passage SG - Participation ³		160%		
	2-Year Sunrise Smart Passage SG - Enhanced Participation Rate with Strategy Fee ³		200%	1.00%	
Guaranteed Minimum Fixed Account Interest Rate 2.55%	Fixed Account		4.30%		
	Guaranteed Minimum Fixed Account Interest Rate		2.5	55%	

- 1. Cap and participation rates are set at the beginning of each segment, guaranteed only for the duration of each segment and may change for future segments. NOTE: Multiyear accounts are not available in New Hampshire.
- 2. Annual strategy fee is currently equal to 1.00% of account value. Fees are set at the beginning of each segment, guaranteed only for the duration of each segment and may change for future segments.
- 3. The Smart Passage SG Index was launched in 2019. Therefore, the information in illustrations or other hypothetical examples is based on hypothetical data using historical backcasting. The Smart Passage SG Index is a volatility-controlled index. These indexed accounts also apply the Sunrise Adjustment which sets the highest monthly return in each year of the account segment to zero prior to calculating index credits. As a result, these accounts may underperform other indexed accounts during periods of high market volatility and/or when yearly index growth is concentrated in one month for the 1-year Segment or one month each year for the 2-year Segment. See the Product Disclosure for details, including more information about fees and charges.

WORKING HARDER TO BE YOUR **CARRIER OF CHOICE**

OUR CORE VALUES



We get things done



We are supercharging our legacy



We are committed to our customers



Day in and day out, we work hard to be your carrier of choice



Important Disclosures.

For producer use only. Not for distribution to the public. Products are subject to state approval and features may vary by state. 2-year indexed accounts are not available in NH.

An investment in the contract is subject to possible loss of principal and earnings, since a surrender charge and market value adjustment may apply to withdrawals or upon surrender of the contract.

Lifetime payments and guarantees are based on the claims paying ability of Nassau Life and Annuity Company.

This material is for informational and educational purposes and is not designed, nor intended, to be applicable to any person's individual circumstances. It should not be considered as investment advice, nor does it constitute a recommendation that anyone engage in (or refrain from) a particular course of action.

This information is not written or intended as specific tax or legal advice. Nassau employees and representatives are not authorized to give tax or legal advice. You and your clients are encouraged to seek advice from a qualified tax professional or legal counsel.

Annuities are long-term products particularly suitable for retirement assets. Annuities held within qualified plans do not provide any additional tax benefit. Early withdrawals may be subject to surrender charges. Withdrawals are subject to ordinary income tax, and if taken prior to age 59½, a 10% IRS penalty may also apply.

Interest rates, participation rates, caps and strategy fees are subject to change.

While the value of each indexed account is affected by the value of an outside index, the contract does not directly participate in any stock, bond or equity investment. Index credits greater than zero are not guaranteed in any given year and it is possible for the strategy fees associated with the enhanced participation rate crediting options to exceed the index credits in poor performing markets, resulting in a loss of principal. Index credits are treated as a gain for tax purposes. Availability of indexed accounts is subject to change at any time in our sole discretion and are only guaranteed to be available for the current segment.

Non-Security Status Disclosure – The Contract is not a Security. The Contract is not registered under the Securities Act of 1933 and is being offered and sold in reliance on an exemption therein.

Nasdaq® and the Nasdaq-100® Index are registered trademarks of Nasdaq, Inc. (which with its affiliates is referred to as the "Corporations") and are licensed for use by Nassau Life and Annuity Company. The Product(s) have not been passed on by the Corporations as to their legality or suitability. The Product(s) are not issued, endorsed, sold, or promoted by the Corporations. THE CORPORATIONS MAKE NO WARRANTIES AND BEAR NO LIABILITY WITH RESPECT TO THE PRODUCT(S).

The "S&P 500 Index" is a product of S&P Dow Jones Indices LLC or its affiliates ("SPDJI") and has been licensed for use by Nassau Life and Annuity Company and its affiliates (collectively, "Nassau"). Standard & Poor's®, S&P 500® and S&P® are registered trademarks of Standard & Poor's Financial Services LLC ("S&P") and these trademarks have been licensed and sublicensed for use by SPDJI and Nassau, respectively. Nassau products are not sponsored, endorsed, sold or promoted by SPDJI, S&P, or their respective affiliates, and none of such parties make any representation regarding the advisability of investing in such products nor do they have any liability for any errors, omissions, or interruptions of the S&P 500 Index..

The Smart Passage SG Index (the "Index") is the exclusive property of SG Americas Securities, LLC (SG Americas Securities, LLC, together with its affiliates, "SG"). SG has contracted with S&P Opco, LLC (a subsidiary of S&P Dow Jones Indices LLC) ("S&P") to maintain and calculate the Index. "SG Americas Securities, LLC", "SGAS", "Société Générale", "SG", "Société Générale Indices", "SGI", and "Smart Passage SG Index" (collectively, the "SG Marks") are trademarks or service marks of SG. SG has licensed use of the SG Marks to Nassau Life and Annuity Company ("NLA") for use in a fixed indexed annuity offered by NLA (the "Fixed Indexed Annuity"). SG's sole contractual relationship with NLA is to license the Index and the SG Marks to NLA. None of SG, S&P or other third party licensor (collectively, the "Index Parties") to SG is acting, or has been authorized to act, as an agent of NLA or has in any way sponsored, promoted, solicited, negotiated, endorsed, offered, sold, issued, supported, structured or priced any Fixed Indexed Annuity or provided investment advice to NLA.

No Index Party has passed on the legality or suitability of, or the accuracy or adequacy of the descriptions and disclosures relating to, the Fixed Indexed Annuity, including those disclosures with respect to the Index. The Index Parties make no representation whatsoever, whether express or implied, as to the advisability of purchasing, selling or holding any product linked to the Index, including the Fixed Indexed Annuity, or the ability of the Index to meet its stated objectives, including meeting its target volatility. The Index Parties have no obligation to, and will not, take the needs of NLA or any annuitant into consideration in determining, composing or calculating the Index. The selection of the Index as a crediting option under a Fixed Indexed Annuity does not obligate NLA or SG to invest annuity payments in the components of the Index.

THE INDEX PARTIES MAKE NO REPRESENTATION OR WARRANTY WHATSOEVER, WHETHER EXPRESS OR IMPLIED, AND HEREBY EXPRESSLY DISCLAIM ALL WARRANTIES (INCLUDING, WITHOUT LIMITATION, THOSE OF MERCHANTABILITY OR FITNESS FOR A PARTICULAR PURPOSE OR USE), WITH RESPECT TO THE INDEX OR ANY DATA INCLUDED THEREIN OR RELATING THERETO, AND IN PARTICULAR DISCLAIM ANY GUARANTEE OR WARRANTY EITHER AS TO THE QUALITY, ACCURACY, TIMELINESS AND/OR COMPLETENESS OF THE INDEX OR ANY DATA INCLUDED THEREIN, THE RESULTS OBTAINED FROM THE USE OF THE INDEX AND/OR THE CALCULATION OR COMPOSITION OF THE INDEX, OR CALCULATIONS MADE WITH RESPECT TO ANY FIXED INDEXED ANNUITY AT ANY PARTICULAR TIME ON ANY PARTICULAR DATE OR OTHERWISE. THE INDEX PARTIES SHALL NOT BE LIABLE (WHETHER IN NEGLIGENCE OR OTHERWISE) TO ANY PERSON FOR ANY ERROR OR OMISSION IN THE INDEX OR IN THE CALCULATION OF THE INDEX PARTIES ARE UNDER NO OBLIGATION TO ADVISE ANY PERSON OF ANY ERROR THEREIN, OR FOR ANY INTERRUPTION IN THE CALCULATION OF THE INDEX. NO INDEX PARTY SHALL HAVE ANY LIABILITY TO ANY PARTY FOR ANY ACT OR FAILURE TO ACT BY THE INDEX PARTIES IN CONNECTION WITH THE DETERMINATION, ADJUSTMENT OR MAINTENANCE OF THE INDEX. WITHOUT LIMITING THE FOREGOING, IN NO EVENT SHALL AN INDEX PARTY HAVE ANY LIABILITY FOR ANY DIRECT DAMAGES, LOST PROFITS OR SPECIAL, INCIDENTAL, PUNITIVE, INDIRECT OR CONSEQUENTIAL DAMAGES, EVEN IF NOTIFIED OF THE POSSIBILITY OF SUCH DAMAGES.

No Index Party is a fiduciary or agent of any purchaser, seller or holder of a Fixed Indexed Annuity. None of SG, S&P or any third party licensor shall have any liability with respect to the Fixed Indexed Annuity in which an interest crediting option is based is on the Index, nor for any loss relating to the Fixed Indexed Annuity, whether arising directly or indirectly from the use of the Index, its methodology, any SG Mark or otherwise. Obligations to make payments under the Fixed Indexed Annuities are solely the obligation of NLA

In calculating the performance of the Index, SG deducts a maintenance fee of 0.50% per annum on the level of the Index, and fixed transaction and replication costs, each calculated and deducted on a daily basis. Because the Index can experience potential leverage up to 350%, the maintenance fee may be as high as 1.75% per year. The transaction and replication costs cover, among other things, rebalancing and replication costs. The total amount of transaction and replication costs is not predictable and will depend on a number of factors, including the performance of the index underlying the Index, and market conditions, among other factors. These fees and costs will reduce the potential positive change in the Index and increase the potential negative change in the Index. While the volatility control applied by the Index may result in less fluctuation in rates of return as compared to indices without volatility controls, it may also reduce the overall rate of return as compared to products not subject to volatility controls.

Insurance Products: NOT FDIC or NCUAA Insured | NO Bank or Credit Union Guarantee

Nassau Growth Annuity (19FIA3, ICC19FIA3, 19GLWB3, ICC19GLWB3, ICC19ECH, 19ECH) is issued by Nassau Life and Annuity Company (Hartford, CT). In California, Nassau Life and Annuity Company does business as "Nassau Life and Annuity Insurance Company." Nassau Life and Annuity Company is not authorized to conduct business in ME and NY, but that is subject to change. Nassau Life and Annuity Company is a subsidiary of Nassau Financial Group.

A5210 BPD40781 ©2023 Nassau

NASSAU PERSONAL INCOME ANNUITY®



Rates For New Contracts: Effective August 1, 2023

GROUP A FOR USE IN: AL, AZ, AR, CO, DC, GA, HI, IN, IA, KS, MD, MI, NE, NV, I	NM, NC	, ND, OK, RI, SI	D, TN, W\	/
Indexed Account	Cap ¹	Participation ¹	Spread ¹	Annual Strategy Fee ²
1-Year Nasdaq-100® - Participation		16%		
1-Year Nasdaq-100 - Enhanced Participation Rate with Strategy Fee		25%		1.00%
2-Year Nasdaq-100 - Participation		23%		
2-Year Nasdaq-100 - Enhanced Participation Rate with Strategy Fee		35%		1.00%
1-Year Monthly S&P 500® - Cap Rate	1.15%			
1-Year S&P 500 - Cap Rate	4.00%			
1-Year S&P 500 - Participation		20%		
1-Year S&P 500 - Enhanced Participation Rate with Strategy Fee		30%		1.00%
2-Year S&P 500 - Participation		30%		
2-Year S&P 500 - Enhanced Participation Rate with Strategy Fee		44%		1.00%
1-Year Sunrise Smart Passage SG - Participation ³		32%		
1-Year Sunrise Smart Passage SG - Enhanced Participation Rate with Strategy Fee ³		55%		1.00%
2-Year Sunrise Smart Passage SG - Participation ³		55%		
2-Year Sunrise Smart Passage SG - Enhanced Participation Rate with Strategy Fee ³		95%		1.00%
1-Year CS Tactical Multi Asset Index™ - Spread Rate³			4.75%	
2-Year CS Tactical Multi Asset Index - Spread Rate ³			4.75%	
Fixed Account		1.6	55%	
Guaranteed Minimum Fixed Account Interest Rate		0.00%		

GROUP B FOR USE IN: CT, DE, FL, ID, KY, MS, MT, OH, SC, TX, WI				
Indexed Account	Cap ¹	Participation ¹	Spread ¹	Annual Strategy Fee ²
1-Year Nasdaq-100® - Participation		13%		
1-Year Nasdaq-100 - Enhanced Participation Rate with Strategy Fee		22%		1.00%
2-Year Nasdaq-100 - Participation		19%		
2-Year Nasdaq-100 - Enhanced Participation Rate with Strategy Fee		31%		1.00%
1-Year Monthly S&P 500® - Cap Rate	1.00%			
1-Year S&P 500 - Cap Rate	3.50%			
1-Year S&P 500 - Participation		16%		
1-Year S&P 500 - Enhanced Participation Rate with Strategy Fee		27%		1.00%
2-Year S&P 500 - Participation		25%		
2-Year S&P 500 - Enhanced Participation Rate with Strategy Fee		39%		1.00%
1-Year Sunrise Smart Passage SG - Participation ³		26%		
1-Year Sunrise Smart Passage SG - Enhanced Participation Rate with Strategy Fee ³		48%		1.00%
2-Year Sunrise Smart Passage SG - Participation ³		45%		
2-Year Sunrise Smart Passage SG - Enhanced Participation Rate with Strategy Fee ³		85%		1.00%
1-Year CS Tactical Multi Asset Index™ - Spread Rate³			6.00%	
2-Year CS Tactical Multi Asset Index - Spread Rate ³			7.00%	
Fixed Account		1.3	35%	
Guaranteed Minimum Fixed Account Interest Rate*		0.0	00%	
${}^*\text{The guaranteed minimum fixed account interest rate is 0.25\% in FL, and 1.00\% in KY, MS, OH, SC, TX}\\$				

NASSAU PERSONAL INCOME ANNUITY®



Rates For New Contracts: Effective August 1, 2023

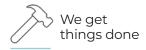
Indexed Account	Cap ¹	Participation ¹	Spread ¹	Annual Strategy Fee
1-Year Nasdaq-100® - Participation		13%		
1-Year Nasdaq-100 - Enhanced Participation Rate with Strategy Fee		22%		1.00%
2-Year Nasdaq-100 - Participation		19%		
2-Year Nasdaq-100 - Enhanced Participation Rate with Strategy Fee		31%		1.00%
1-Year Monthly S&P 500® - Cap Rate	1.00%			
1-Year S&P 500 - Cap Rate	3.50%			
1-Year S&P 500 - Participation		16%		
1-Year S&P 500 - Enhanced Participation Rate with Strategy Fee		27%		1.00%
2-Year S&P 500 - Participation		25%		
2-Year S&P 500 - Enhanced Participation Rate with Strategy Fee		39%		1.00%
1-Year Sunrise Smart Passage SG - Participation ³		26%		
1-Year Sunrise Smart Passage SG - Enhanced Participation Rate with Strategy Fee 3		48%		1.00%
2-Year Sunrise Smart Passage SG - Participation ³		45%		
2-Year Sunrise Smart Passage SG - Enhanced Participation Rate with Strategy Fee ³		85%		1.00%
1-Year CS Tactical Multi Asset Index™ - Spread Rate³			6.00%	
2-Year CS Tactical Multi Asset Index - Spread Rate ³			7.00%	
Fixed Account	2.55%			
Guaranteed Minimum Fixed Account Interest Rate	2.55%			

GROUP C FOR USE IN: NH				
Indexed Account	Cap¹	Participation ¹	Spread ¹	Annual Strategy Fee ²
1-Year Nasdaq-100® - Participation		13%		
1-Year Nasdaq-100 - Enhanced Participation Rate with Strategy Fee		22%		1.00%
1-Year Monthly S&P 500® - Cap Rate	1.00%			
1-Year S&P 500 - Cap Rate	3.50%			
1-Year S&P 500 - Participation		16%		
1-Year S&P 500 - Enhanced Participation Rate with Strategy Fee		27%		1.00%
1-Year Sunrise Smart Passage SG - Participation ³		26%		
1-Year Sunrise Smart Passage SG - Enhanced Participation Rate with Strategy Fee ³		48%		1.00%
1-Year CS Tactical Multi Asset Index™ - Spread Rate³			6.00%	
Fixed Account		2.55%		
Guaranteed Minimum Fixed Account Interest Rate		2.	55%	

- 1. Rates are set at the beginning of each segment, guaranteed only for the duration of each segment and may change for future segments.
- 2. Annual strategy fee is currently equal to 1.00% of account value. Fees are set at the beginning of each segment, guaranteed only for the duration of each segment and may change for future segments.
- 3. The CS Tactical Multi-Asset Index was launched in 2014 and the Smart Passage SG Index was launched in 2019. Therefore, the information in this chart and in illustrations or other hypothetical examples is based on hypothetical data using historical backcasting. These indexes both include volatility control mechanisms which may result in the indexed accounts underperforming other indexed accounts during periods of high market volatility. Sunrise Smart Passage SG indexed accounts also apply the Sunrise Adjustment which sets the highest monthly return in each year of the account segment to zero prior to calculating index credits. As a result, Sunrise Smart Passage SG indexed accounts may underperform other indexed accounts when yearly index growth is concentrated in one month for the 1-year Segment or one month each year for the 2-year Segment. See the Product Disclosure for details, including more information about fees and charges.

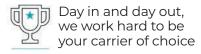
WORKING HARDER TO BE YOUR **CARRIER OF CHOICE**

OUR CORE VALUES









Annuities are long-term products particularly suitable for retirement assets. Annuities held within qualified plans do not provide any additional tax benefit. Early withdrawals may be subject to surrender charges. Withdrawals are subject to ordinary income tax, and if taken prior to age 59½, a 10% IRS penalty may also apply.

Interest rates, participation rates, spread rates, caps and strategy fees are subject to change.

While the value of each indexed account is affected by the value of an outside index, the contract does not directly participate in any stock, bond or equity investment. Index credits greater than zero are not guaranteed in any given year and it is possible for the strategy fees associated with the enhanced participation rate crediting options to exceed the index credits in poor performing markets, resulting in a loss of principal. Index credits are treated as a gain for tax purposes. Availability of indexed accounts is subject to change at any time in our sole discretion and are only guaranteed to be available for the current segment.

Non-Security Status Disclosure – The Contract is not a Security. The Contract is not registered under the Securities Act of 1933 and is being offered and sold in reliance on an exemption therein.

Nasdaq® and the Nasdaq-100® Index are registered trademarks of Nasdaq, Inc. (which with its affiliates is referred to as the "Corporations") and are licensed for use by Nassau Life and Annuity Company. The Product(s) have not been passed on by the Corporations as to their legality or suitability. The Product(s) are not issued, endorsed, sold, or promoted by the Corporations. **THE CORPORATIONS MAKE NO WARRANTIES AND BEAR NO LIABILITY WITH RESPECT TO THE PRODUCT(S).**

The "S&P 500 Index" is a product of S&P Dow Jones Indices LLC or its affiliates ("SPDJI") and has been licensed for use by Nassau Life and Annuity Company and its affiliates (collectively, "Nassau"). Standard & Poor's ", S&P 500" and S&P" are registered trademarks of Standard & Poor's Financial Services LLC ("S&P") and these trademarks have been licensed and sublicensed for use by SPDJI and Nassau, respectively. Nassau products are not sponsored, endorsed, sold or promoted by SPDJI, S&P, or their respective affiliates, and none of such parties make any representation regarding the advisability of investing in such products nor do they have any liability for any errors, omissions, or interruptions of the S&P 500 Index..

The Smart Passage SG Index (the "Index") is the exclusive property of SG Americas Securities, LLC (SG Americas Securities, LLC, together with its affiliates, "SG"). SG has contracted with S&P Opco, LLC (a subsidiary of S&P Dow Jones Indices LLC) ("S&P") to maintain and calculate the Index. "SG Americas Securities, LLC", "SGAS", "Société Générale", "SG", "Société Générale Indices", "SGI", and "Smart Passage SG Index" (collectively, the "SG Marks") are trademarks or service marks of SG. SG has licensed use of the SG Marks to Nassau Life and Annuity Company ("NLA") for use in a fixed indexed annuity offered by NLA (the "Fixed Indexed Annuity"). SG's sole contractual relationship with NLA is to license the Index and the SG Marks to NLA. None of SG, S&P or other third party licensor (collectively, the "Index Parties") to SG is acting, or has been authorized to act, as an agent of NLA or has in any way sponsored, promoted, solicited, negotiated, endorsed, offered, sold, issued, supported, structured or priced any Fixed Indexed Annuity or provided investment advice to NLA.

No Index Party has passed on the legality or suitability of, or the accuracy or adequacy of the descriptions and disclosures relating to, the Fixed Indexed Annuity, including those disclosures with respect to the Index. The Index Parties make no representation whatsoever, whether express or implied, as to the advisability of purchasing, selling or holding any product linked to the Index, including the Fixed Indexed Annuity, or the ability of the Index to meet its stated objectives, including meeting its target volatility. The Index Parties have no obligation to, and will not, take the needs of NLA or any annuitant into consideration in determining, composing or calculating the Index. The selection of the Index as a crediting option under a Fixed Indexed Annuity does not obligate NLA or SG to invest annuity payments in the components of the Index.

THE INDEX PARTIES MAKE NO REPRESENTATION OR WARRANTY WHATSOEVER, WHETHER EXPRESS OR IMPLIED, AND HEREBY EXPRESSLY DISCLAIM ALL WARRANTIES (INCLUDING, WITHOUT LIMITATION, THOSE OF MERCHANTABILITY OR FITNESS FOR A PARTICULAR PURPOSE OR USE), WITH RESPECT TO THE INDEX OR ANY DATA INCLUDED THEREIN OR RELATING THERETO, AND IN PARTICULAR DISCLAIM ANY GUARANTEE OR WARRANTY EITHER AS TO THE QUALITY, ACCURACY, TIMELINESS AND/OR COMPLETENESS OF THE INDEX OR ANY DATA INCLUDED THEREIN, THE RESULTS OBTAINED FROM THE USE OF THE INDEX AND/OR THE CALCULATION OR COMPOSITION OF THE INDEX, OR CALCULATIONS MADE WITH RESPECT TO ANY FIXED INDEXED ANNUITY AT ANY PARTICULAR TIME ON ANY PARTICULAR DATE OR OTHERWISE. THE INDEX PARTIES SHALL NOT BE LIABLE (WHETHER IN NEGLIGENCE OR OTHERWISE) TO ANY PERSON FOR ANY ERROR OR OMISSION IN THE INDEX OR IN THE CALCULATION OF THE INDEX, AND THE INDEX PARTIES ARE UNDER NO OBLIGATION TO ADVISE ANY PERSON OF ANY ERROR THEREIN, OR FOR ANY INTERRUPTION IN THE CALCULATION OF THE INDEX. NO INDEX PARTY SHALL HAVE ANY LIABILITY TO ANY PARTY FOR ANY ACT OR FAILURE TO ACT BY THE INDEX PARTIES IN CONNECTION WITH THE DETERMINATION, ADJUSTMENT OR MAINTENANCE OF THE INDEX. WITHOUT LIMITING THE FOREGOING, IN NO EVENT SHALL AN INDEX PARTY HAVE ANY LIABILITY FOR ANY DIRECT DAMAGES, LOST PROFITS OR SPECIAL, INCIDENTAL, PUNITIVE, INDIRECT OR CONSEQUENTIAL DAMAGES, EVEN IF NOTIFIED OF THE POSSIBILITY OF SUCH DAMAGES.

No Index Party is a fiduciary or agent of any purchaser, seller or holder of a Fixed Indexed Annuity. None of SG, S&P or any third party licensor shall have any liability with respect to the Fixed Indexed Annuity in which an interest crediting option is based is on the Index, nor for any loss relating to the Fixed Indexed Annuity, whether arising directly or indirectly from the use of the Index, its methodology, any SG Mark or otherwise. Obligations to make payments under the Fixed Indexed Annuities are solely the obligation of NLA

In calculating the performance of the Index, SG deducts a maintenance fee of 0.50% per annum on the level of the Index, and fixed transaction and replication costs, each calculated and deducted on a daily basis. Because the Index can experience potential leverage up to 350%, the maintenance fee may be as high as 1.75% per year. The transaction and replication costs cover, among other things, rebalancing and replication costs. The total amount of transaction and replication costs is not predictable and will depend on a number of factors, including the performance of the index underlying the Index, and market conditions, among other factors. These fees and costs will reduce the potential positive change in the Index and increase the potential negative change in the Index. While the volatility control applied by the Index may result in less fluctuation in rates of return as compared to indices without volatility controls, it may also reduce the overall rate of return as compared to products not subject to volatility controls.

The CS Tactical Multi Asset Index™ is sponsored and published by Credit Suisse. Nassau has entered into an exclusive license agreement with Credit Suisse providing for the right to use the CS Tactical Multi Asset Index and related trademarks in connection with Nassau indexed annuities. Credit Suisse has not published or approved this document, and the annuities are not sponsored, endorsed, sold or promoted by Credit Suisse. Credit Suisse makes no representation or warranty, express or implied, regarding the advisability of investing in the annuities, and has no obligation or liability in connection with the administration, marketing or sale of Nassau annuities.

Insurance Products: NOT FDIC or NCUAA Insured | NO Bank or Credit Union Guarantee

Nassau Personal Income Annuity (19FIA, ICC19EIAN, 19GLWB2 and 19ISN) is issued by Nassau Life and Annuity Company (Hartford, CT). In California, Nassau Life and Annuity Company does business as "Nassau Life and Annuity Insurance Company." Nassau Life and Annuity Company is not authorized to conduct business in ME and NY, but that is subject to change. Nassau Life and Annuity Company is a subsidiary of Nassau Financial Group.

A5213 BPD40835 ©2023 Nassau

NASSAU PERSONAL PROTECTION CHOICE®



Rates For New Contracts: Effective August 1, 2023

Indexed Account	Cap ¹	Participation ¹	Spread ¹	Annual Strategy Fee
1-Year Nasdaq-100® - Participation		21%		
1-Year Nasdaq-100 - Enhanced Participation Rate with Strategy Fee		30%		1.00%
2-Year Nasdaq-100 - Participation		31%		
2-Year Nasdaq-100 - Enhanced Participation Rate with Strategy Fee		43%		1.00%
1-Year Monthly S&P 500 [®] - Cap Rate	1.75%			
1-Year S&P 500 - Cap Rate	6.25%			
1-Year S&P 500 - Participation		26%		
1-Year S&P 500 - Enhanced Participation Rate with Strategy Fee		36%		1.00%
2-Year S&P 500 - Participation		37%		
2-Year S&P 500 - Enhanced Participation Rate with Strategy Fee		51%		1.00%
1-Year Sunrise Smart Passage SG - Participation ³		63%		
1-Year Sunrise Smart Passage SG - Enhanced Participation Rate with Strategy Fee ³		86%		1.00%
2-Year Sunrise Smart Passage SG - Participation³		113%		
2-Year Sunrise Smart Passage SG - Enhanced Participation Rate with Strategy Fee ³		155%		1.00%
1-Year CS Tactical Multi Asset Index™ - Spread Rate³			0.75%	
2-Year CS Tactical Multi Asset Index - Spread Rate ³			0.00%	
Fixed Account		2.9	90%	
Guaranteed Minimum Fixed Account Interest Rate*		0.0	00%	

GROUP B FOR USE IN: CT, DE, FL, ID, KY, MS, MT, OH, SC, TX, WI				
Indexed Account	Cap¹	Participation ¹	Spread ¹	Annual Strategy Fee ²
1-Year Nasdaq-100® - Participation		19%		
1-Year Nasdaq-100 - Enhanced Participation Rate with Strategy Fee		28%		1.00%
2-Year Nasdaq-100 - Participation		28%		
2-Year Nasdaq-100 - Enhanced Participation Rate with Strategy Fee		39%		1.00%
1-Year Monthly S&P 500® - Cap Rate	1.60%			
1-Year S&P 500 - Cap Rate	5.75%			
1-Year S&P 500 - Participation		23%		
1-Year S&P 500 - Enhanced Participation Rate with Strategy Fee		33%		1.00%
2-Year S&P 500 - Participation		33%		
2-Year S&P 500 - Enhanced Participation Rate with Strategy Fee		47%		1.00%
1-Year Sunrise Smart Passage SG - Participation ³		56%		
1-Year Sunrise Smart Passage SG - Enhanced Participation Rate with Strategy Fee ³		79%		1.00%
2-Year Sunrise Smart Passage SG - Participation ³		100%		
2-Year Sunrise Smart Passage SG - Enhanced Participation Rate with Strategy Fee ³		143%		1.00%
1-Year CS Tactical Multi Asset Index™ - Spread Rate³			1.50%	
2-Year CS Tactical Multi Asset Index - Spread Rate ³			0.00%	
Fixed Account		2.6	50%	
Guaranteed Minimum Fixed Account Interest Rate*		0.0	00%	
${}^*The guaranteed minimum fixed account interest rate is 0.25\% in FL, and 1.00\% in KY, MS, OH, SC, TX, and the guaranteed minimum fixed account interest rate is 0.25\% in FL, and 1.00\% in KY, MS, OH, SC, TX, and the guaranteed minimum fixed account interest rate is 0.25\% in FL, and 1.00\% in KY, MS, OH, SC, TX, and the guaranteed minimum fixed account interest rate is 0.25\% in FL, and 1.00\% in KY, MS, OH, SC, TX, and the guaranteed minimum fixed account interest rate is 0.25\% in FL, and 1.00\% in KY, MS, OH, SC, TX, and the guaranteed minimum fixed account interest rate is 0.25\% in FL, and 1.00\% in KY, MS, OH, SC, TX, and the guaranteed minimum fixed account interest rate is 0.25\% in FL, and 1.00\% in KY, MS, OH, SC, TX, and the guaranteed minimum fixed account interest rate is 0.25\% in FL, and 1.00\% in KY, MS, OH, SC, TX, and the guaranteed minimum fixed account interest rate is 0.25\% in FL, and 0.25\% in FL, $				

NASSAU PERSONAL PROTECTION CHOICE®



Rates For New Contracts: Effective August 1, 2023

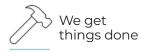
Indexed Account	Cap ¹	Participation ¹	Spread ¹	Annual Strategy Fee
1-Year Nasdaq-100® - Participation		19%		
1-Year Nasdaq-100 - Enhanced Participation Rate with Strategy Fee		28%		1.00%
2-Year Nasdaq-100 - Participation		28%		
2-Year Nasdaq-100 - Enhanced Participation Rate with Strategy Fee		39%		1.00%
1-Year Monthly S&P 500® - Cap Rate	1.60%			
1-Year S&P 500 - Cap Rate	5.75%			
1-Year S&P 500 - Participation		23%		
1-Year S&P 500 - Enhanced Participation Rate with Strategy Fee		33%		1.00%
2-Year S&P 500 - Participation		33%		
2-Year S&P 500 - Enhanced Participation Rate with Strategy Fee		47%		1.00%
1-Year Sunrise Smart Passage SG - Participation ³		56%		
1-Year Sunrise Smart Passage SG - Enhanced Participation Rate with Strategy Fee ³		79%		1.00%
2-Year Sunrise Smart Passage SG - Participation³		100%		
2-Year Sunrise Smart Passage SG - Enhanced Participation Rate with Strategy Fee ³		143%		1.00%
1-Year CS Tactical Multi Asset Index™ - Spread Rate³			1.50%	
2-Year CS Tactical Multi Asset Index - Spread Rate ³			0.00%	
Fixed Account	2.60%			
Guaranteed Minimum Fixed Account Interest Rate	2.55%			

GROUP C FOR USE IN: NH				
Indexed Account	Cap¹	Participation ¹	Spread ¹	Annual Strategy Fee ²
1-Year Nasdaq-100® - Participation		19%		
1-Year Nasdaq-100 - Enhanced Participation Rate with Strategy Fee		28%		1.00%
1-Year Monthly S&P 500® - Cap Rate	1.60%			
1-Year S&P 500 - Cap Rate	5.75%			
1-Year S&P 500 - Participation		23%		
1-Year S&P 500 - Enhanced Participation Rate with Strategy Fee		33%		1.00%
1-Year Sunrise Smart Passage SG - Participation ³		56%		
1-Year Sunrise Smart Passage SG - Enhanced Participation Rate with Strategy Fee ³		79%		1.00%
1-Year CS Tactical Multi Asset Index™ - Spread Rate³			1.50%	
Fixed Account	2.60%			
Guaranteed Minimum Fixed Account Interest Rate	2.55%			

- 1. Rates are set at the beginning of each segment, guaranteed only for the duration of each segment and may change for future segments.
- 2. Annual strategy fee is currently equal to 1.00% of account value. Fees are set at the beginning of each segment, guaranteed only for the duration of each segment and may change for future segments.
- 3. The CS Tactical Multi-Asset Index was launched in 2014 and the Smart Passage SG Index was launched in 2019. Therefore, the information in this chart and in illustrations or other hypothetical examples is based on hypothetical data using historical backcasting. These indexes both include volatility control mechanisms which may result in the indexed accounts underperforming other indexed accounts during periods of high market volatility. Sunrise Smart Passage SG indexed accounts also apply the Sunrise Adjustment which sets the highest monthly return in each year of the account segment to zero prior to calculating index credits. As a result, Sunrise Smart Passage SG indexed accounts may underperform other indexed accounts when yearly index growth is concentrated in one month for the 1-year Segment or one month each year for the 2-year Segment. See the Product Disclosure for details, including more information about fees and charges.

WORKING HARDER TO BE YOUR **CARRIER OF CHOICE**

OUR CORE VALUES









Annuities are long-term products particularly suitable for retirement assets. Annuities held within qualified plans do not provide any additional tax benefit. Early withdrawals may be subject to surrender charges. Withdrawals are subject to ordinary income tax, and if taken prior to age 59½, a 10% IRS penalty may also apply.

Interest rates, participation rates, spread rates, caps and strategy fees are subject to change.

While the value of each indexed account is affected by the value of an outside index, the contract does not directly participate in any stock, bond or equity investment. Index credits greater than zero are not guaranteed in any given year and it is possible for the strategy fees associated with the enhanced participation rate crediting options to exceed the index credits in poor performing markets, resulting in a loss of principal. Index credits are treated as a gain for tax purposes. Availability of indexed accounts is subject to change at any time in our sole discretion and are only guaranteed to be available for the current segment.

Non-Security Status Disclosure – The Contract is not a Security. The Contract is not registered under the Securities Act of 1933 and is being offered and sold in reliance on an exemption therein.

Nasdaq® and the Nasdaq-100® Index are registered trademarks of Nasdaq, Inc. (which with its affiliates is referred to as the "Corporations") and are licensed for use by Nassau Life and Annuity Company. The Product(s) have not been passed on by the Corporations as to their legality or suitability. The Product(s) are not issued, endorsed, sold, or promoted by the Corporations. **THE CORPORATIONS MAKE NO WARRANTIES AND BEAR NO LIABILITY WITH RESPECT TO THE PRODUCT(S).**

The "S&P 500 Index" is a product of S&P Dow Jones Indices LLC or its affiliates ("SPDJI") and has been licensed for use by Nassau Life and Annuity Company and its affiliates (collectively, "Nassau"). Standard & Poor's®, S&P 500® and S&P® are registered trademarks of Standard & Poor's Financial Services LLC ("S&P") and these trademarks have been licensed and sublicensed for use by SPDJI and Nassau, respectively. Nassau products are not sponsored, endorsed, sold or promoted by SPDJI, S&P, or their respective affiliates, and none of such parties make any representation regarding the advisability of investing in such products nor do they have any liability for any errors, omissions, or interruptions of the S&P 500 Index.

The Smart Passage SG Index (the "Index") is the exclusive property of SG Americas Securities, LLC (SG Americas Securities, LLC, together with its affiliates, "SG"). SG has contracted with S&P Opco, LLC (a subsidiary of S&P Dow Jones Indices LLC) ("S&P") to maintain and calculate the Index. "SG Americas Securities, LLC", "SGAS", "Société Générale", "SG", "Société Générale Indices", "SGI", and "Smart Passage SG Index" (collectively, the "SG Marks") are trademarks or service marks of SG. SG has licensed use of the SG Marks to Nassau Life and Annuity Company ("NLA") for use in a fixed indexed annuity offered by NLA (the "Fixed Indexed Annuity"). SG's sole contractual relationship with NLA is to license the Index and the SG Marks to NLA. None of SG, S&P or other third party licensor (collectively, the "Index Parties") to SG is acting, or has been authorized to act, as an agent of NLA or has in any way sponsored, promoted, solicited, negotiated, endorsed, offered, sold, issued, supported, structured or priced any Fixed Indexed Annuity or provided investment advice to NLA.

No Index Party has passed on the legality or suitability of, or the accuracy or adequacy of the descriptions and disclosures relating to, the Fixed Indexed Annuity, including those disclosures with respect to the Index. The Index Parties make no representation whatsoever, whether express or implied, as to the advisability of purchasing, selling or holding any product linked to the Index, including the Fixed Indexed Annuity, or the ability of the Index to meet its stated objectives, including meeting its target volatility. The Index Parties have no obligation to, and will not, take the needs of NLA or any annuitant into consideration in determining, composing or calculating the Index. The selection of the Index as a crediting option under a Fixed Indexed Annuity does not obligate NLA or SG to invest annuity payments in the components of the Index.

THE INDEX PARTIES MAKE NO REPRESENTATION OR WARRANTY WHATSOEVER, WHETHER EXPRESS OR IMPLIED, AND HEREBY EXPRESSLY DISCLAIM ALL WARRANTIES (INCLUDING, WITHOUT LIMITATION, THOSE OF MERCHANTABILITY OR FITNESS FOR A PARTICULAR PURPOSE OR USE), WITH RESPECT TO THE INDEX OR ANY DATA INCLUDED THEREIN OR RELATING THERETO, AND IN PARTICULAR DISCLAIM ANY GUARANTEE OR WARRANTY EITHER AS TO THE QUALITY, ACCURACY, TIMELINESS AND/OR COMPLETENESS OF THE INDEX OR ANY DATA INCLUDED THEREIN, THE RESULTS OBTAINED FROM THE USE OF THE INDEX AND/OR THE CALCULATION OR COMPOSITION OF THE INDEX, OR CALCULATIONS MADE WITH RESPECT TO ANY FIXED INDEXED ANNUITY AT ANY PARTICULAR TIME ON ANY PARTICULAR DATE OR OTHERWISE. THE INDEX PARTIES SHALL NOT BE LIABLE (WHETHER IN NEGLIGENCE OR OTHERWISE) TO ANY PERSON FOR ANY ERROR OR OMISSION IN THE INDEX OR IN THE CALCULATION OF THE INDEX PARTIES ARE UNDER NO OBLIGATION TO ADVISE ANY PERSON OF ANY ERROR THEREIN, OR FOR ANY INTERRUPTION IN THE CALCULATION OF THE INDEX. NO INDEX PARTY SHALL HAVE ANY LIABILITY TO ANY PARTY FOR ANY ACT OR FAILURE TO ACT BY THE INDEX PARTIES IN CONNECTION WITH THE DETERMINATION, ADJUSTMENT OR MAINTENANCE OF THE INDEX. WITHOUT LIMITING THE FOREGOING, IN NO EVENT SHALL AN INDEX PARTY HAVE ANY LIABILITY FOR ANY DIRECT DAMAGES, LOST PROFITS OR SPECIAL, INCIDENTAL, PUNITIVE, INDIRECT OR CONSEQUENTIAL DAMAGES, EVEN IF NOTIFIED OF THE POSSIBILITY OF SUCH DAMAGES.

No Index Party is a fiduciary or agent of any purchaser, seller or holder of a Fixed Indexed Annuity. None of SG, S&P or any third party licensor shall have any liability with respect to the Fixed Indexed Annuity in which an interest crediting option is based is on the Index, nor for any loss relating to the Fixed Indexed Annuity, whether arising directly or indirectly from the use of the Index, its methodology, any SG Mark or otherwise. Obligations to make payments under the Fixed Indexed Annuities are solely the obligation of NLA

In calculating the performance of the Index, SG deducts a maintenance fee of 0.50% per annum on the level of the Index, and fixed transaction and replication costs, each calculated and deducted on a daily basis. Because the Index can experience potential leverage up to 350%, the maintenance fee may be as high as 1.75% per year. The transaction and replication costs cover, among other things, rebalancing and replication costs. The total amount of transaction and replication costs is not predictable and will depend on a number of factors, including the performance of the index underlying the Index, and market conditions, among other factors. These fees and costs will reduce the potential positive change in the Index and increase the potential negative change in the Index. While the volatility control applied by the Index may result in less fluctuation in rates of return as compared to indices without volatility controls, it may also reduce the overall rate of return as compared to products not subject to volatility controls.

The CS Tactical Multi Asset Index™ is sponsored and published by Credit Suisse. Nassau has entered into an exclusive license agreement with Credit Suisse providing for the right to use the CS Tactical Multi Asset Index and related trademarks in connection with Nassau indexed annuities. Credit Suisse has not published or approved this document, and the annuities are not sponsored, endorsed, sold or promoted by Credit Suisse. Credit Suisse makes no representation or warranty, express or implied, regarding the advisability of investing in the annuities, and has no obligation or liability in connection with the administration, marketing or sale of Nassau annuities.

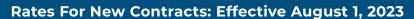
Insurance Products: NOT FDIC or NCUAA Insured | NO Bank or Credit Union Guarantee

Nassau Personal Protection Choice (19FIA, ICC19EIAN, 19RN, 19GLWB2, 19GMDB-S.1, 19EWB, ICC19GLWB2.1, ICC20EWB.1, et al.) is issued by Nassau Life and Annuity Company (Hartford, CT). In California, Nassau Life and Annuity Company is as "Nassau Life and Annuity Insurance Company." Nassau Life and Annuity Company is not authorized to conduct business in ME and NY, but that is subject to change. Nassau Life and Annuity Company is a subsidiary of Nassau Financial Group.

A5214 ©2023 Nassau

8-23

NASSAU BONUS ANNUITYSM





10-YEAR SURRENDER CHARGE PERIOD - NO INCOME BENEFIT

GROUP A* FOR USE IN: AL, AR, AZ, CO, DC, IA, IL, KS, MD, MI, MS, NC, ND, NE, NH, NM, NV, OK, SD, TN, VT, WV, WY			
Indexed Account	Cap ¹	Participation ¹	Annual Strategy Fee ²
1-Year Nasdaq-100® - Participation		27%	
1-Year Nasdaq-100 - Enhanced Participation Rate with Strategy Fee		36%	1.00%
2-Year Nasdaq-100 - Participation		37%	
2-Year Nasdaq-100 - Enhanced Participation Rate with Strategy Fee		49%	1.00%
1-Year S&P 500® - Cap Rate	9.10%		
1-Year S&P 500 - Participation		39%	
1-Year S&P 500 - Enhanced Participation Rate with Strategy Fee		50%	1.00%
2-Year S&P 500 - Participation		49%	
2-Year S&P 500 - Enhanced Participation Rate with Strategy Fee		65%	1.00%
1-Year Sunrise Smart Passage SG - Participation ³		70%	
1-Year Sunrise Smart Passage SG - Enhanced Participation Rate with Strategy ³		94%	1.00%
2-Year Sunrise Smart Passage SG - Participation ³		125%	
2-Year Sunrise Smart Passage SG - Enhanced Participation Rate with Strategy Fee ³		165%	1.00%
Fixed Account	3.50%		
Guaranteed Minimum Fixed Account Interest Rate	2.55%		
*If the oldest contract owner is age 81 or older at issue, the contract will be issued with the Group B States interest/crediting rates and surrender charge/			

bonus vesting schedules.

10-YEAR SURRENDER CHARGE PERIOD - NO INCOME BENEFIT

GROUP B FOR USE IN: AK, CT, DE, FL, GA, HI, ID, IN, KY, LA, MA, MN, MO, MT, NJ, OH, OR, PA, RI, SC, TX, UT, VA, WA, WI			
Indexed Account	Cap ¹	Participation ¹	Annual Strategy Fee ²
1-Year Nasdaq-100® - Participation		25%	
1-Year Nasdaq-100 - Enhanced Participation Rate with Strategy Fee		34%	1.00%
2-Year Nasdaq-100 - Participation		35%	
2-Year Nasdaq-100 - Enhanced Participation Rate with Strategy Fee		47%	1.00%
1-Year S&P 500® - Cap Rate	8.65%		
1-Year S&P 500 - Participation		37%	
1-Year S&P 500 - Enhanced Participation Rate with Strategy Fee		48%	1.00%
2-Year S&P 500 - Participation		46%	
2-Year S&P 500 - Enhanced Participation Rate with Strategy Fee		62%	1.00%
1-Year Sunrise Smart Passage SG - Participation ³		65%	
1-Year Sunrise Smart Passage SG - Enhanced Participation Rate with Strategy ³		89%	1.00%
2-Year Sunrise Smart Passage SG - Participation ³		117%	
2-Year Sunrise Smart Passage SG - Enhanced Participation Rate with Strategy Fee ³		156%	1.00%
Fixed Account	3.30%		
Guaranteed Minimum Fixed Account Interest Rate	2.55%		

NASSAU BONUS ANNUITYSM



Rates For New Contracts: Effective August 1, 2023

bonus vesting schedules.

10-YEAR SURRENDER CHARGE PERIOD - WITH INCOME BENEFIT

Indexed Account	Cap ¹	Participation ¹	Annual Strategy Fee ²
1-Year Nasdaq-100® - Participation		27%	
1-Year Nasdaq-100 - Enhanced Participation Rate with Strategy Fee		36%	1.00%
2-Year Nasdaq-100 - Participation		37%	
2-Year Nasdaq-100 - Enhanced Participation Rate with Strategy Fee		49%	1.00%
1-Year S&P 500® - Cap Rate	9.10%		
1-Year S&P 500 - Participation		39%	
1-Year S&P 500 - Enhanced Participation Rate with Strategy Fee		50%	1.00%
2-Year S&P 500 - Participation		49%	
2-Year S&P 500 - Enhanced Participation Rate with Strategy Fee		65%	1.00%
1-Year Sunrise Smart Passage SG - Participation ³		70%	
1-Year Sunrise Smart Passage SG - Enhanced Participation Rate with Strategy ³		94%	1.00%
2-Year Sunrise Smart Passage SG - Participation ³		125%	
2-Year Sunrise Smart Passage SG - Enhanced Participation Rate with Strategy Fee ³		165%	1.00%
Fixed Account	3.50%		
Guaranteed Minimum Fixed Account Interest Rate	2.55%		

10-YEAR SURRENDER CHARGE PERIOD - WITH INCOME BENEFIT

GROUP B FOR USE IN: AK, CT, DE, FL, GA, HI, ID, IN, KY, LA, MA, MN, MO, MT, NJ, OH, OR, PA, RI, SC, TX, UT, VA, WA, WI			
Indexed Account	Cap ¹	Participation ¹	Annual Strategy Fee ²
1-Year Nasdaq-100® - Participation		25%	
1-Year Nasdaq-100 - Enhanced Participation Rate with Strategy Fee		34%	1.00%
2-Year Nasdaq-100 - Participation		35%	
2-Year Nasdaq-100 - Enhanced Participation Rate with Strategy Fee		47%	1.00%
1-Year S&P 500 [®] - Cap Rate	8.65%		
1-Year S&P 500 - Participation		37%	
1-Year S&P 500 - Enhanced Participation Rate with Strategy Fee		48%	1.00%
2-Year S&P 500 - Participation		46%	
2-Year S&P 500 - Enhanced Participation Rate with Strategy Fee		62%	1.00%
1-Year Sunrise Smart Passage SG - Participation ³		65%	
1-Year Sunrise Smart Passage SG - Enhanced Participation Rate with Strategy ³		89%	1.00%
2-Year Sunrise Smart Passage SG - Participation ³		117%	
2-Year Sunrise Smart Passage SG - Enhanced Participation Rate with Strategy Fee ³		156%	1.00%
Fixed Account	3.30%		
Guaranteed Minimum Fixed Account Interest Rate	2.55%		

Cap and participation rates are set at the beginning of each segment, guaranteed only for the duration of each segment and may change for future segments. NOTE: Multiyear accounts are not available in New Hampshire.

Working Harder to be your **Carrier of Choice**

^{2.} Annual strategy fee is currently equal to 1.00% of account value. Fees are set at the beginning of each segment, guaranteed only for the duration of each segment and may change for future segments.

3. The Smart Passage SG Index was launched in 2019. Therefore, the information in illustrations or other hypothetical examples is based on hypothetical data using historical backcasting. The Smart Passage SG Index is a volatility-controlled index. These indexed accounts also apply the controlled index is the property of th the Sunrise Adjustment which sets the highest monthly return in each year of the account segment to zero prior to calculating index credits. As a result, these accounts may underperform other indexed accounts during periods of high market volatility and/or when yearly index growth is concentrated in one month for the 1-year Segment or one month each year for the 2-year Segment. See the Product Disclosure for details, including more information about fees and charges.



Important Disclosures.

For producer use only. Not for distribution to the public. Products are subject to state approval and features may vary by state. 2-year indexed accounts are not available in NH.

An investment in the contract is subject to possible loss of principal and earnings, since a surrender charge and market value adjustment may apply to withdrawals or upon surrender of the contract.

Lifetime payments and guarantees are based on the claims paying ability of Nassau Life and Annuity Company.

This material is for informational and educational purposes and is not designed, nor intended, to be applicable to any person's individual circumstances. It should not be considered as investment advice, nor does it constitute a recommendation that anyone engage in (or refrain from) a particular course of action. This information is not written or intended as specific tax or legal advice. Nassau employees and representatives are not authorized to give tax or legal advice. You and your clients are encouraged to seek advice from a qualified tax professional or legal counsel.

Annuities are long-term products particularly suitable for retirement assets. Annuities held within qualified plans do not provide any additional tax benefit. Early withdrawals may be subject to surrender charges. Withdrawals are subject to ordinary income tax, and if taken prior to age 59½, a 10% IRS penalty may also apply.

Products offering a bonus may offer less favorable credited interest rates, participation, and cap rates than products not offering a bonus. Over time, the amount of the bonus may be more than offset by these less favorable rates. Any non-vested premium bonus amounts will be repaid to the Company upon surrender, annuitization and withdrawals in excess of the Free Withdrawal Amount.

Interest rates, participation rates, caps and strategy fees are subject to change.

While the value of each indexed account is affected by the value of an outside index, the contract does not directly participate in any stock, bond or equity investment. Index credits greater than zero are not guaranteed in any given year and it is possible for the strategy fees associated with the enhanced participation rate crediting options to exceed the index credits in poor performing markets, resulting in a loss of principal. Index credits are treated as a gain for tax purposes. Availability of indexed accounts is subject to change at any time in our sole discretion and are only guaranteed to be available for the current segment.

Non-Security Status Disclosure – The Contract is not a Security. The Contract is not registered under the Securities Act of 1933 and is being offered and sold in reliance on an exemption therein.

Nasdaq® and the Nasdaq-100® Index are registered trademarks of Nasdaq, Inc. (which with its affiliates is referred to as the "Corporations") and are licensed for use by Nassau Life and Annuity Company. The Product(s) have not been passed on by the Corporations as to their legality or suitability. The Product(s) are not issued, endorsed, sold, or promoted by the Corporations. **THE CORPORATIONS MAKE NO WARRANTIES AND BEAR NO LIABILITY WITH RESPECT TO THE PRODUCT(S).**

The "S&P 500 Index" is a product of S&P Dow Jones Indices LLC or its affiliates ("SPDJI") and has been licensed for use by Nassau Life and Annuity Company and its affiliates (collectively, "Nassau"). Standard & Poor's®, S&P 500® and S&P® are registered trademarks of Standard & Poor's Financial Services LLC ("S&P") and these trademarks have been licensed and sublicensed for use by SPDJI and Nassau, respectively. Nassau products are not sponsored, endorsed, sold or promoted by SPDJI, S&P, or their respective affiliates, and none of such parties make any representation regarding the advisability of investing in such products nor do they have any liability for any errors, omissions, or interruptions of the S&P 500 Index..

The Smart Passage SG Index (the "Index") is the exclusive property of SG Americas Securities, LLC (SG Americas Securities, LLC, together with its affiliates, "SG"). SG has contracted with S&P Opco, LLC (a subsidiary of S&P Dow Jones Indices LLC) ("S&P") to maintain and calculate the Index. "SG Americas Securities, LLC", "SGAS", "Société Générale", "SG", "Société Générale Indices", "SGI", and "Smart Passage SG Index" (collectively, the "SG Marks") are trademarks or service marks of SG. SG has licensed use of the SG Marks to Nassau Life and Annuity Company ("NLA") for use in a fixed indexed annuity offered by NLA (the "Fixed Indexed Annuity"). SG's sole contractual relationship with NLA is to license the Index and the SG Marks to NLA. None of SG, S&P or other third party licensor (collectively, the "Index Parties") to SG is acting, or has been authorized to act, as an agent of NLA or has in any way sponsored, promoted, solicited, negotiated, endorsed, offered, sold, issued, supported, structured or priced any Fixed Indexed Annuity or provided investment advice to NLA.

No Index Party has passed on the legality or suitability of, or the accuracy or adequacy of the descriptions and disclosures relating to, the Fixed Indexed Annuity, including those disclosures with respect to the Index. The Index Parties make no representation whatsoever, whether express or implied, as to the advisability of purchasing, selling or holding any product linked to the Index, including the Fixed Indexed Annuity, or the ability of the Index to meet its stated objectives, including meeting its target volatility. The Index Parties have no obligation to, and will not, take the needs of NLA or any annuitant into consideration in determining, composing or calculating the Index. The selection of the Index as a crediting option under a Fixed Indexed Annuity does not obligate NLA or SG to invest annuity payments in the components of the Index.

THE INDEX PARTIES MAKE NO REPRESENTATION OR WARRANTY WHATSOEVER, WHETHER EXPRESS OR IMPLIED, AND HEREBY EXPRESSLY DISCLAIM ALL WARRANTIES (INCLUDING, WITHOUT LIMITATION, THOSE OF MERCHANTABILITY OR FITNESS FOR A PARTICULAR PURPOSE OR USE), WITH RESPECT TO THE INDEX OR ANY DATA INCLUDED THEREIN OR RELATING THERETO, AND IN PARTICULAR DISCLAIM ANY GUARANTEE OR WARRANTY EITHER AS TO THE QUALITY, ACCURACY, TIMELINESS AND/OR COMPLETENESS OF THE INDEX OR ANY DATA INCLUDED THEREIN, THE RESULTS OBTAINED FROM THE USE OF THE INDEX AND/OR THE CALCULATION OR COMPOSITION OF THE INDEX, OR CALCULATIONS MADE WITH RESPECT TO ANY FIXED INDEXED ANNUITY AT ANY PARTICULAR TIME ON ANY PARTICULAR DATE OR OTHERWISE. THE INDEX PARTIES SHALL NOT BE LIABLE (WHETHER IN NEGLIGENCE OR OTHERWISE) TO ANY PERSON FOR ANY ERROR OR OMISSION IN THE INDEX OR IN THE CALCULATION OF THE INDEX, AND THE INDEX PARTIES ARE UNDER NO OBLIGATION TO ADVISE ANY PERSON OF ANY ERROR THEREIN, OR FOR ANY INTERRUPTION IN THE CALCULATION OF THE INDEX. NO INDEX PARTY SHALL HAVE ANY LIABILITY TO ANY PARTY FOR ANY ACT OR FAILURE TO ACT BY THE INDEX PARTIES IN CONNECTION WITH THE DETERMINATION, ADJUSTMENT OR MAINTENANCE OF THE INDEX. WITHOUT LIMITING THE FOREGOING, IN NO EVENT SHALL AN INDEX PARTY HAVE ANY LIABILITY FOR ANY DIRECT DAMAGES, LOST PROFITS OR SPECIAL, INCIDENTAL, PUNITIVE, INDIRECT OR CONSEQUENTIAL DAMAGES, EVEN IF NOTIFIED OF THE POSSIBILITY OF SUCH DAMAGES.

No Index Party is a fiduciary or agent of any purchaser, seller or holder of a Fixed Indexed Annuity. None of SG, S&P or any third party licensor shall have any liability with respect to the Fixed Indexed Annuity in which an interest crediting option is based is on the Index, nor for any loss relating to the Fixed Indexed Annuity, whether arising directly or indirectly from the use of the Index, its methodology, any SG Mark or otherwise. Obligations to make payments under the Fixed Indexed Annuities are solely the obligation of NLA

In calculating the performance of the Index, SG deducts a maintenance fee of 0.50% per annum on the level of the Index, and fixed transaction and replication costs, each calculated and deducted on a daily basis. Because the Index can experience potential leverage up to 350%, the maintenance fee may be as high as 1.75% per year. The transaction and replication costs cover, among other things, rebalancing and replication costs. The total amount of transaction and replication costs is not predictable and will depend on a number of factors, including the performance of the index underlying the Index, and market conditions, among other factors. These fees and costs will reduce the potential positive change in the Index and increase the potential negative change in the Index. While the volatility control applied by the Index may result in less fluctuation in rates of return as compared to indices without volatility controls, it may also reduce the overall rate of return as compared to products not subject to volatility controls.

Insurance Products: NOT FDIC or NCUAA Insured | NO Bank or Credit Union Guarantee

Massau Bonus Annuity (19FIA3, ICC19FIA3, 19GLWB3, and ICC19GLWB3.1) is issued by Nassau Life and Annuity Company (Hartford, CT). In California, Nassau Life and Annuity Company does business as "Nassau Life and Annuity Insurance Company." Nassau Life and Annuity Company is not authorized to conduct business in ME and NY, but that is subject to change. Nassau Life and Annuity Company is a subsidiary of Nassau Financial Group.

A5221 ©2023 Nassau BPD41194 8-23

Multi-Year Guaranteed Annuity (MYGA) Rates



Nassau MYAnnuity 5X/7X

Rates for new contracts effective: August 1, 2023

Clients have a choice of a 10% Free Withdrawal Amount or No Free Withdrawal Amount. Election must be made at issue. Rates are based on elections made as referenced in the table below.

Most States

Free Withdrawal Amount	5-Year	7-Year
0%	5.25%	5.35%
10%	5.05%	5.15%

Free Withdrawal Amount	5-Year	7-Year
0%	4.90%	N/A
10%	4.70%	N/A



5% Free Withdrawal Amount.

Free Withdrawal Amount	4-Year	6-Year
5%	5.00%	5.25%

Interest Rate Guarantee Terms

Interest rate for each guarantee period is set at issue and guaranteed for the duration selected.

Premium must be held for the full interest rate guarantee period in order to receive the full amount of interest.

At the end of the guarantee period, clients have a 30-day window within which to select one of three options:

- 1. Surrender any amount of the contract free of charge
- 2. Renew the contract for another guarantee period of the same duration, if available
- 3. Renew the contract for a different interest rate guarantee period available at that time

If client does not choose one of these options, the contract will renew automatically for the same guarantee period, or the nearest available term. (A reminder will be mailed.)

Interest rate credited for the new guarantee period will be based on the rates in place at that time and declared in advance.

Rate lock provides for the betterment of rates during the rate lock period as described herein:

Current credited interest rate and indexed account rates as of the **application signature date or** as of the **contract issue date**, whichever is better, will be locked in as long as funds are received within 60 calendar days from the **application signature date**.

If funds are not received within 60 days, the current credited interest rate and indexed account rates effective on the **contract issue date** will apply.

For New York, the rate lock period is 90 calendar days from the signature date of the Regulation 60 paperwork.